



# 1.0A FAST RECOVERY DIODE



### **Features**

- Diffused Junction
- Low Forward Voltage Drop
- High Current Capability
- High Reliability
- High Surge Current Capability

## **Mechanical Data**

Case: DO-41, Molded Plastic

 Terminals: Plated Leads Solderable per MIL-STD-202, Method 208

Polarity: Cathode BandWeight: 0.35 grams (approx.)

Mounting Position: AnyMarking: Type Number

Lead Free: For RoHS / Lead Free Version,
 Add "-LF" Suffix to Part Number, See Page 4

DO-41				
Dim	Min	Max		
Α	25.4	-		
В	4.06	5.21		
С	0.71	0.864		
D	2.00	2.72		
All Dimensions in mm				

D

# Maximum Ratings and Electrical Characteristics @TA=25°C unless otherwise specified

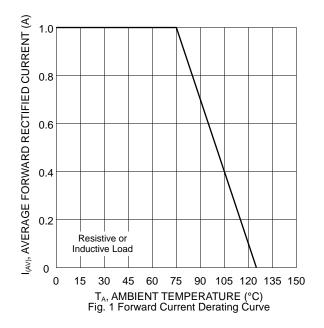
Single Phase, half wave, 60Hz, resistive or inductive load. For capacitive load, derate current by 20%.

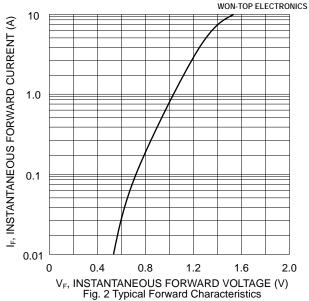
Characteristic	Symbol	1N4933	1N4934	1N4935	1N4936	1N4937	Unit
Peak Repetitive Reverse Voltage Working Peak Reverse Voltage DC Blocking Voltage	VRRM VRWM VR	50	100	200	400	600	V
RMS Reverse Voltage	VR(RMS)	35	70	140	280	420	V
Average Rectified Output Current (Note 1) @T <sub>A</sub> = 75°C	lo			1.0			Α
Non-Repetitive Peak Forward Surge Current 8.3ms Single Half Sine-Wave Superimposed on Rated Load (JEDEC Method)	IFSM			30			А
Forward Voltage @I <sub>F</sub> = 1.0A	VFM			1.2			V
	lгм			5.0 100			μA
Reverse Recovery Time (Note 2)	t <sub>rr</sub>			200			nS
Typical Junction Capacitance (Note 3)	Сл			12			pF
Typical Thermal Resistance Junction to Ambient (Note 1) Typical Thermal Resistance Junction to Lead (Note 1)	R JA R JL			55 25			°C/W
Operating Temperature Range	TJ			-65 to +125	,		°C
Storage Temperature Range	Тѕтс			-65 to +150	)		°C

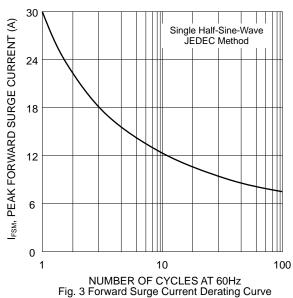
Note: 1. Leads maintained at ambient temperature at a distance of 9.5mm from the case.

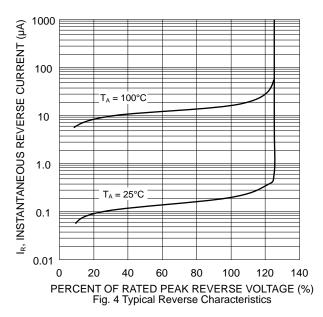
- 2. Measured with  $I_F = 0.5A$ ,  $I_R = 1.0A$ ,  $I_{RR} = 0.25A$ .
- 3. Measured at 1.0 MHz and Applied Reverse Voltage of 4.0V D.C.

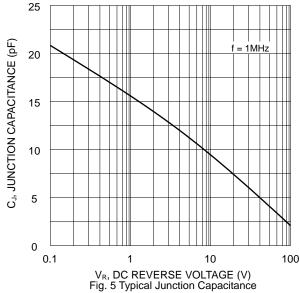








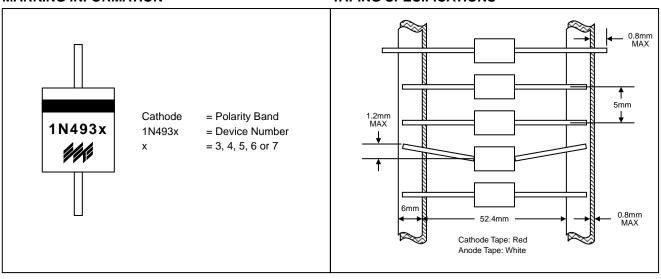




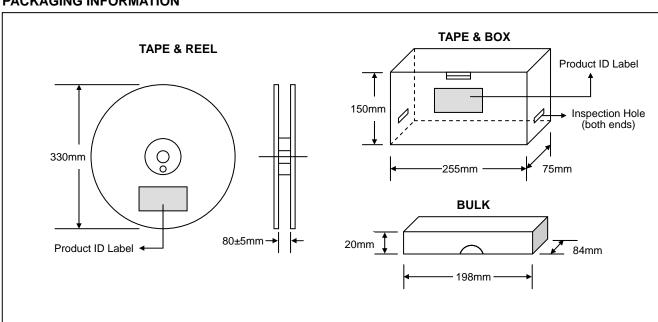


# **MARKING INFORMATION**

# TAPING SPECIFICATIONS



### **PACKAGING INFORMATION**



Packaging	Reel Diameter / Box Size (mm)	Quantity (PCS)	Carton Size (mm)	Quantity (PCS)	Approx. Gross Weight (KG)
TAPE & REEL	330	5,000	370 x 370 x 420	25,000	13.0
TAPE & BOX	255 x 75 x 150	5,000	400 x 273 x 415	50,000	21.0
BULK	198 x 84 x 20	1,000	459 x 214 x 256	50,000	19.5

Note: 1. Paper reel, white or gray color. Core material: plastic or metal.
2. Components are packed in accordance with EIA standard RS-296-E.



#### ORDERING INFORMATION

Product No.	Package Type	Shipping Quantity
1N493x-T3	DO-41	5000/Tape & Reel
1N493x-TB	DO-41	5000/Tape & Box
1N493x	DO-41	1000 Units/Box

- 1. Products listed in **bold** are WTE **Preferred** devices.
- Shipping quantity given is for minimum packing quantity only. For minimum order quantity, please consult the Sales Department.
- To order RoHS / Lead Free version (with Lead Free finish), add "-LF" suffix to part number above. For example, 1N4933-TB-LF.

WON-TOP ELECTRONICS and are registered trademarks of Won-Top Electronics Co., Ltd (WTE). WTE has checked all information carefully and believes it to be correct and accurate. However, WTE cannot assume any responsibility for inaccuracies. Furthermore, this information does not give the purchaser of semiconductor devices any license under patent rights to manufacturer. WTE reserves the right to change any or all information herein without further notice.

**WARNING**: DO NOT USE IN LIFE SUPPORT EQUIPMENT. WTE power semiconductor products are not authorized for use as critical components in life support devices or systems without the express written approval.

Won-Top Electronics Co., Ltd.
No. 44 Yu Kang North 3rd Road,
Chine Chen Dist., Kaohsiung 806, Taiwan

**Phone:** 886-7-822-5408 or 886-7-822-5410 **Fax:** 886-7-822-5417

Email: sales@wontop.com Internet: http://www.wontop.com

We power your everyday.