

LM104/LM204/LM304 Negative Regulator

General Description

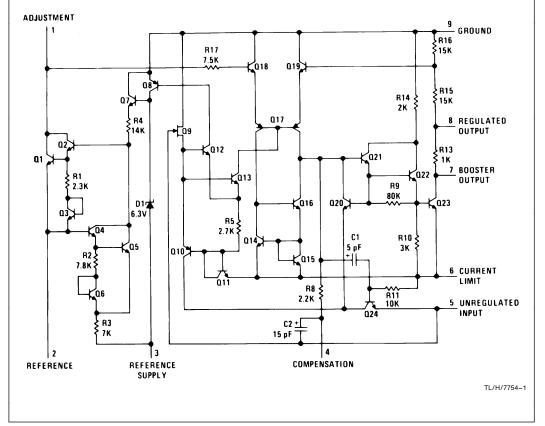
The LM104 series are precision voltage regulators which can be programmed by a single external resistor to supply any voltage from 40V down to zero while operating from a single unregulated supply. They can also provide 0.01-percent regulation in circuits using a separate, floating bias supply, where the output voltage is limited only by the breakdown of external pass transistors. Although designed primarily as linear, series regulators, the circuits can be used as switching regulators, current regulators or in a number of other control applications. Typical performance characteristics are:

- Subsurface zener reference
- 1 mV regulation no load to full load
- 0.01%/V line regulation
- 0.2 mV/V ripple rejection
- 0.3% temperature stability over military temperature range

The LM104 series is the complement of the LM105 positive regulator, intended for systems requiring regulated negative voltages which have a common ground with the unregulated supply. By themselves, they can deliver output currents to 25 mA, but external transistors can be added to get any desired current. The output voltage is set by external resistors, and either constant or foldback current limiting is made

The LM104 is specified for operation over the -55° C to $+125^{\circ}$ C military temperature range. The LM204 is specified for operation over the -25° C to $+85^{\circ}$ C temperature range. The LM304 is specified for operation from 0°C to $+70^{\circ}$ C.

Schematic Diagram



Absolute Maximum Ratings

If Military/Aerospace specified devices are required, please contact the National Semiconductor Sales Office/ Distributors for availability and specifications.

(Note 6)

LM104/LM204 LM304 Input Voltage 40V 50V Input-Output Voltage Differential 50V 40V Power Dissipation (Note 1) 500 mW 500 mW

Operating Temperature Range

LM104 LM204

-25°C to +85°C LM304

 0° C to $+70^{\circ}$ C Storage Temperature Range -65° C to $+150^{\circ}$ C -65°C to +150°C Lead Temperature (Soldering, 10 sec.) 260°C for plastic 300°C for hermetic

-55°C to +125°C

Electrical Characteristics

Parameter	Conditions	LM104/LM204			LM304			Units
		Min	Тур	Max	Min	Тур	Max	Office
Input Voltage Range		-50		-8	-40		-8	V
Output Voltage Range		-40		-0.015	-30		-0.035	V
Output-Input Voltage Differential (Note 3)	$I_O = 20 \text{ mA}$ $I_O = 5 \text{ mA}$	2.0 0.5		50 50	2.0 0.5		40 40	V V
Load Regulation (Note 4)	$O \le I_O \le 20 \text{ mA}$ $R_{SC} = 15\Omega$		1	5		1	5	mV
Line Regulation (Note 5)	$V_{OUT} \le -5V$ $\Delta V_{IN} = 0.1 V_{IN}$		0.056	0.1		0.056	0.1	%
Ripple Rejection	$C_{19} = 10 \mu F, f = 120 Hz$ $V_{IN} < -15V$ $-7V \ge V_{IN} \ge -15V$		0.2 0.5	0,.5 1.0		0.2 0.5	0.5 1.0	mV/V mV/V
Output Voltage Scale Factor	$R_{2-3} = 2.4k$	1.8	2.0	2.2	1.8	2.0	2.2	V/kΩ
Temperature Stability	$V_0 \leq -1V$		0.3	1.0		0.3	1.0	%
Output Noise Voltage	$\begin{array}{c} 10~\text{Hz} \leq f \leq 10~\text{kHz} \\ V_O \leq -5V, C_{1\text{-}9} = 0 \\ C_{1\text{-}9} = 10~\mu\text{F} \end{array}$		0.007 15			0.007 15		% μV
Standby Current Drain	$I_L = 5 \text{ mA}, V_O = 0$ $V_O = -30V$ $V_O = -40V$		1.7 3.6	2.5 5.0		1.7 3.6	2.5 5.0	mA mA mA
Long Term Stability	$V_{O} \leq -1V$		0.01	1.0		0.01	1.0	%

Note 1: The maximum junction temperature of the LM104 is 150°C, while that of the LM204 is 125°C and LM304 is 100°C. For operating at elevated temperatures, devices in the H10C package must be derated based on a thermal resistance of 150°C/W, junction to ambient, or 45°C/W, junction to case.

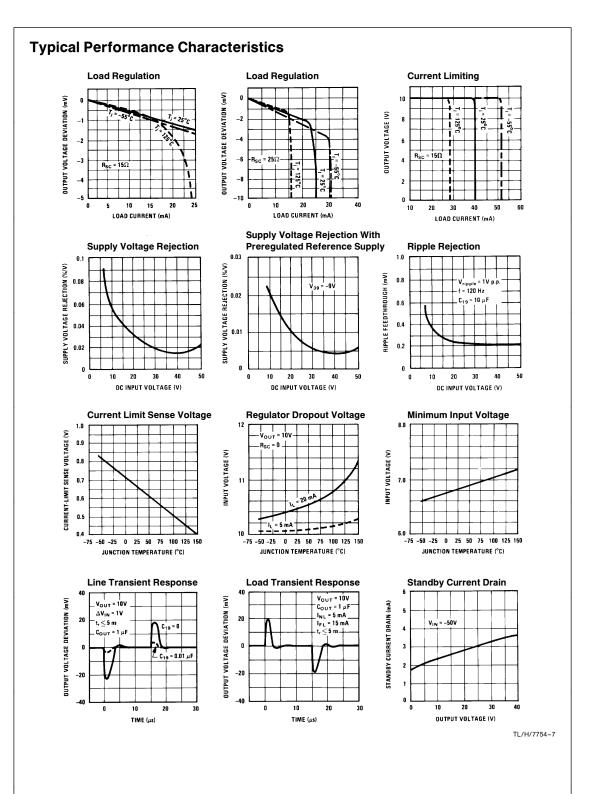
Note 2: These specifications apply for junction temperatures between -55° C and 150° C (between -25° C and 100° C for the LM204 and 0° C to $+85^{\circ}$ C for the LM304) and for input and output voltages within the ranges given, unless otherwise specified. The load and line regulation specifications are for constant junction temperature. Temperature drift effects must be taken into account separately when the unit is operating under conditions of high dissipation.

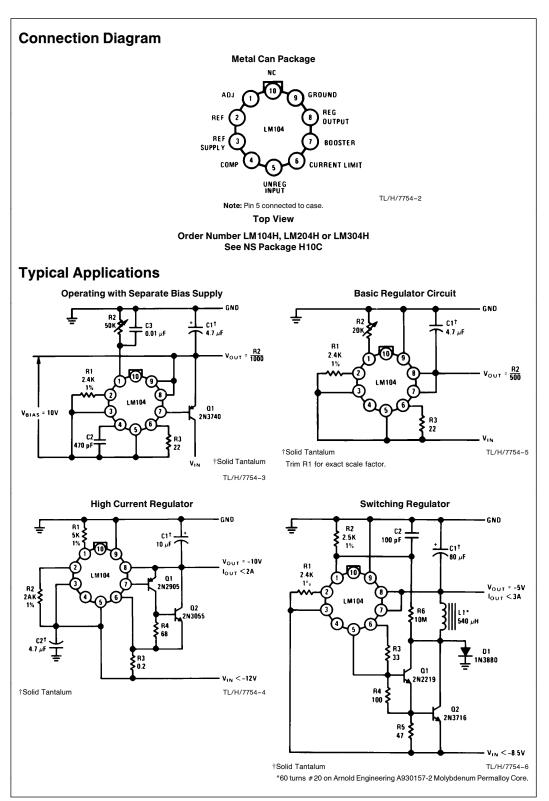
Note 3: When external booster transistors are used, the minimum output-input voltage differential is increased, in the worst case, by approximately 1V.


Note 4: The output currents given, as well as the load regulation, can be increased by the addition of external transistors. The improvement factor will be roughly equal to the composite current gain of the added transistors.

Note 5: With zero output, the dc line regulation is determined from the ripple rejection. Hence, with output voltages between 0V and - 5V, a dc output variation, determined from the ripple rejection, must be added to find the worst-case line regulation.

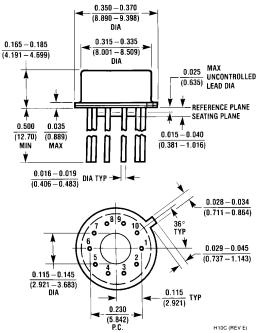
Note 6: Refer to RETS104X drawing for military specifications for the LM104.







Physical Dimensions inches (millimeters)



Metal Can Package (H)
Order Number LM104H, LM204H or LM304H
NS Package Number H10C

LIFE SUPPORT POLICY

NATIONAL'S PRODUCTS ARE NOT AUTHORIZED FOR USE AS CRITICAL COMPONENTS IN LIFE SUPPORT DEVICES OR SYSTEMS WITHOUT THE EXPRESS WRITTEN APPROVAL OF THE PRESIDENT OF NATIONAL SEMICONDUCTOR CORPORATION. As used herein:

- Life support devices or systems are devices or systems which, (a) are intended for surgical implant into the body, or (b) support or sustain life, and whose failure to perform, when properly used in accordance with instructions for use provided in the labeling, can be reasonably expected to result in a significant injury to the user.
- A critical component is any component of a life support device or system whose failure to perform can be reasonably expected to cause the failure of the life support device or system, or to affect its safety or effectiveness.



National Semiconductor Corporation 1111 West Bardin Road Arlington, TX 76017 Tel: 1(800) 272-9959 Fax: 1(800) 737-7018 National Semiconductor Europe

Fax: (+49) 0-180-530 85 86
Email: cnjwge@tevm2.nsc.com
Deutsch Tel: (+49) 0-180-530 85 85
English Tel: (+49) 0-180-532 78 32
Français Tel: (+49) 0-180-532 93 58
Italiano Tel: (+49) 0-180-534 16 80

National Semiconductor Hong Kong Ltd. 13th Floor, Straight Block, Ocean Centre, 5 Canton Rd. Tsimshatsui, Kowloon Hong Kong Tel: (852) 2737-1600 Fax: (852) 2736-9960 National Semiconductor Japan Ltd. Tel: 81-043-299-2309 Fax: 81-043-299-2408

This datasheet has been downloaded from:

www. Data sheet Catalog.com

Datasheets for electronic components.

National Semiconductor was acquired by Texas Instruments.

http://www.ti.com/corp/docs/investor_relations/pr_09_23_2011_national_semiconductor.html

This file is the datasheet for the following electronic components:

LM104H - http://www.ti.com/product/lm104h?HQS=TI-null-null-dscatalog-df-pf-null-wwe

LM304H - http://www.ti.com/product/lm304h?HQS=TI-null-null-dscatalog-df-pf-null-wwe

LM204H - http://www.ti.com/product/lm204h?HQS=TI-null-null-dscatalog-df-pf-null-wwe