


DATASHEET

0805 Package Phototransistor PT17-21B/L41/TR8



Features

- Fast response time
- · High photo sensitivity
- Small junction capacitance
- Pb free
- The product itself will remain within RoHS compliant version.
- Compliance with EU REACH

Descriptions

 PT17-21B/L41/TR8 is a phototransistor in miniature SMD package which is molded in a black with flat top view lens.
 The device is Spectrally matched to infrared emitting diode.

Applications

- Miniature switch
- Counters and sorter
- Position sensor
- Infrared applied system
- Encoder

Device Selection Guide

Part Category	Chip Material	Lens Color
PT	Silicon	Black

.

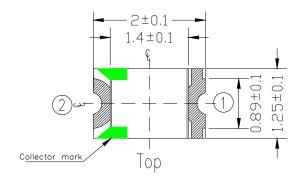
www.everlight.com

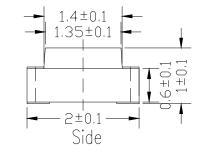
Copyright © 2015, Everlight All Rights Reserved. Release Date: 2015/9/26. Issue No:DPT-0000305 R

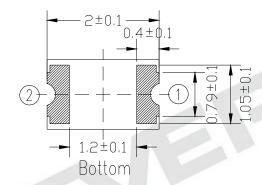
Revision : 4 Release Date:2015-10-16 16:44:48.0

LifecyclePhase: Approved Expired Period: Forever

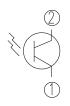
Package Dimensions



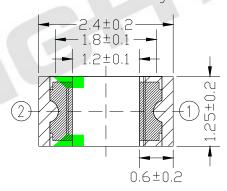




- 1 Eimmiter
- Collector



Recommend Sodering Pad



Notes: 1.All dimensions are in millimeters

- 2. Tolerances unless dimensions ±0.1mm
- 3. Suggested pad dimension is just for reference only Please modify the pad dimension based on individual need

2

Revision

www.everlight.com

Copyright © 2015, Everlight All Rights Reserved. Release Date: 2015/9/26. Issue No: DPT-0000305 Rev: 4

: 4 LifecyclePhase: Release Date: 2015-10-16 16:44:48.0

Absolute Maximum Ratings (Ta=25)

Parameter	Symbol Rating		Units	
Collector-Emitter Voltage	$V_{\sf CEO}$	30	V	
Emitter-Collector-Voltage	V_{ECO}	5	V	
Collector Current	Ic	20	mA	
Operating Temperature	T_{opr}	-25 ~ +85		
Storage Temperature	T_{stg}	-40 ~ +85		
Soldering Temperature *1	T_{sol}	260		
Power Dissipation at(or below) 25 Free Air Temperature	P_d	75	mW	

Notes: *1:Soldering time 5 seconds.

Electro-Optical Characteristics (Ta=25)

Lieutio-Optical Characteristics (1a=25)										
Parameter	Symbol	Condition	Min	Тур	Max	Unit				
Rang Of Spectral Bandwidth	λ _{0.5}	1	730		1100	nm				
Wavelength Of Peak Sensitivity	λ_{P}			940		nm				
Collector-Emitter Breakdown Voltage	BV _{CEO}	I _C =100μA Ee=0mW/cm²	30			V				
Emitter-Collector Breakdown Voltage	BV _{ECO}	I _E =100μA Ee=0mW/cm ²	5			٧				
Collector-Emitter Saturation Voltage	V _{CE(sat)}	I _C =2mA Ee=1mW/cm ²			0.4	V				
Collector Dark Current	I _{CEO}	V _{CE} =20V Ee=0mW/cm ²			100	nA				
On State Collector Current	I _{C(ON)}	V_{CE} =5 V Ee=1 m W/c m ²	0.1	0.65		mA				

3

Revision

: 4

www.everlight.com

Release Date:2015-10-16 16:44:48.0

Copyright © 2015, Everlight All Rights Reserved. Release Date: 2015/9/26. Issue No: DPT-0000305 Rev: 4

LifecyclePhase: Approved Expired Period: Forever

Typical Electro-Optical Characteristics Curves

Fig.2 Spectral Sensitivity

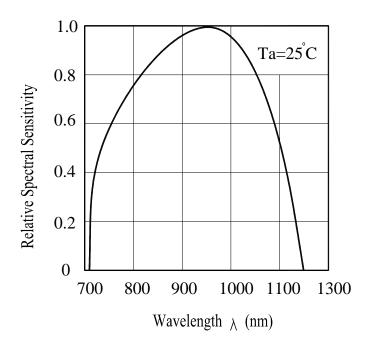


Fig.4 Collector Current vs.
Irradiance

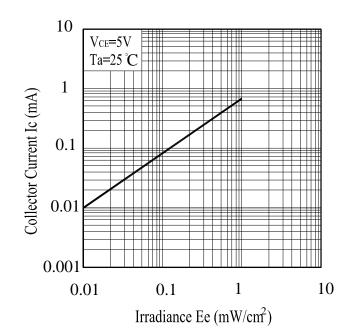
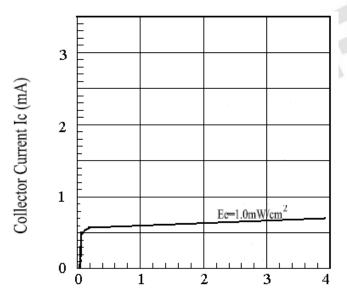


Fig.3 Collector Current vs.

Collector-Emitter Voltage



Collector-Emitter Voltage VcE (V)

Expired Period: Forever

Release Date: 2015-10-16 16:44:48.0



Precautions For Use

1. Over-current-proof

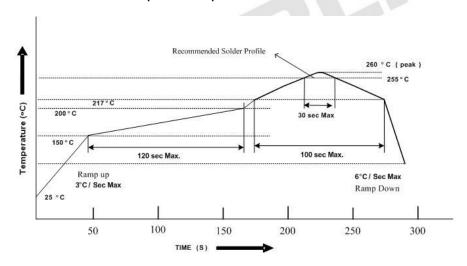
Customer must apply resistors for protection, otherwise slight voltage shift will cause big current change (Burn out will happen).

2. Storage

- 2.1 Do not open moisture proof bag before the products are ready to use.
- 2.2 Before opening the package, the Phototransistor should be kept at 10 ~30 and 90%RH or less.
- 2.3 The Phototransistor suggested be used within one year.
- 2.4 After opening the package, the devices must be stored at 10°C~30°C and ≤ 60%RH, and used within 168 hours (floor life). If unused Phototransistor remain, it should be stored in moisture proof packages.
- 2.5 If the moisture absorbent material (desiccant material) has faded or unopened bag has exceeded the shelf life or devices (out of bag) have exceeded the floor life, baking treatment is required.
- 2.6 If baking is required, refer to IPC/JEDEC J-STD-033 for bake procedure or recommend the following conditions:
 - 96 hours at 60°C ± 5°C and < 5 % RH (reeled/tubed/loose units)

3. Soldering Condition

3.1 Lead solder temperature profile



3.2 Reflow soldering should not be done more than two times.

Copyright © 2015, Everlight All Rights Reserved. Release Date: 2015/9/26. Issue No: DPT-0000305 Rev: 4

- 3.3 When soldering, do not put stress on the Phototransistor during heating.
- 3.4 After soldering, do not warp the circuit board.

5

Revision

www.everlight.com

Release Date:2015-10-16 16:44:48.0

LifecyclePhase: Approved

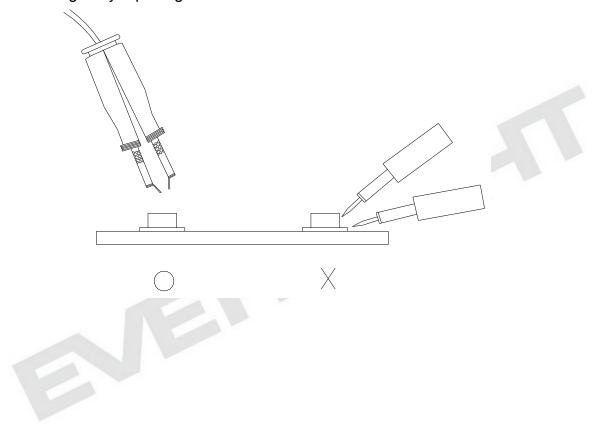
: 4

4. Soldering Iron

Each terminal is to go to the tip of soldering iron temperature less than 350 for 3 seconds within once in less than the soldering iron capacity 25W. Leave two seconds and more intervals, and do soldering of each terminal. Be careful because the damage of the product is often started at the time of the hand solder.

5.Repairing

Repair should not be done after the Phototransistor have been soldered. When repairing is unavoidable, a double-head soldering iron should be used (as below figure). It should be confirmed beforehand whether the characteristics of the Phototransistor will or will not be damaged by repairing.



6

Revision

: 4

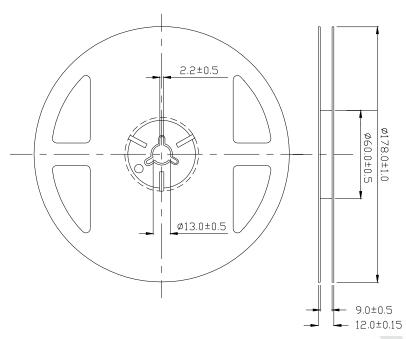
www.everlight.com

Release Date:2015-10-16 16:44:48.0

LifecyclePhase: Expired Period: Forever Expired Period: Forever

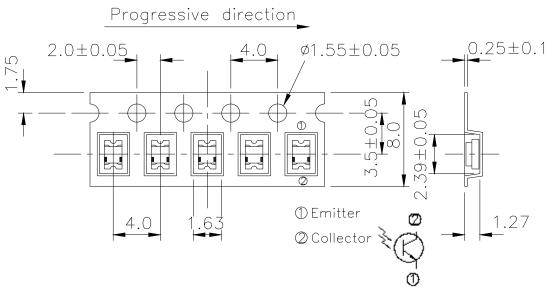
Copyright © 2015, Everlight All Rights Reserved. Release Date: 2015/9/26. Issue No: DPT-0000305 Rev: 4

Package Dimensions



Note: The tolerances unless mentioned are ±0.1mm, Unit: mm

Carrier Tape Dimensions: (Loaded Quantity: 3000pcs/reel)



Note: The tolerances unless mentioned is ± 0.1 mm, Unit = mm

7

Copyright © 2015, Everlight All Rights Reserved. Release Date: 2015/9/26. Issue No: DPT-0000305 Rev: 4


www.everlight.com

Revision : 4 LifecyclePhase: E式發行 Release Date:2015-10-16 16:44:48.0

Expired Period: Forever



Label Form Specification



CPN: Customer's Production Number

P/N: Production Number LOT No: Lot Number

QTY: Packing Quantity **HUE: Peak Wavelength**

CAT: Ranks

REF: Reference MSL-X: MSL Level

Made In: Manufacture place

Notes

- Above specification may be changed without notice. EVERLIGHT will reserve authority on material change for above specification.
- 2. The graphs shown in this datasheet are representing typical data only and do not show guaranteed values.
- When using this product, please observe the absolute maximum ratings and the instructions for use outlined in these specification sheets. EVERLIGHT assumes no responsibility for any damage resulting from use of the product which does not comply with the absolute maximum ratings and the instructions included in these specification sheets.
- These specification sheets include materials protected under copyright of EVERLIGHT. Reproduction in any form is prohibited without the specific consent of EVERLIGHT.
- 5. This product is not intended to be used for military, aircraft, automotive, medical, life sustaining or life saving applications or any other application which can result in human injury or death. Please contact authorized Everlight sales agent for special application request.

EVERLIGHT ELECTRONICS CO., LTD.

Office: No. 6-8, Zhonghua Rd., Shulin Dist.,

New Taipei City 23860, Taiwan

Tel: 886-2-2685-6688 Fax: 886-2685-2699, 6897

http://www.everlight.com

8

Revision

Copyright © 2015, Everlight All Rights Reserved. Release Date: 2015/9/26. Issue No: DPT-0000305 Rev: 4

www.everlight.com

: 4 LifecyclePhase: Approved

Expired Period: Forever

Release Date: 2015-10-16 16:44:48.0

Mouser Electronics

Authorized Distributor

Click to View Pricing, Inventory, Delivery & Lifecycle Information:

Everlight:

PT17-21B/L41/TR8