

# Dual input LCD controller for UXGA/WSXGA+ applications

Data Brief

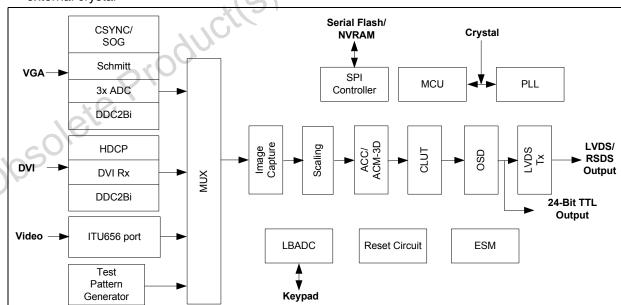
#### **Features**

- Programmable zoom and shrink scaling
- Triple-channel (8-bit) ADC (205 MHz) and PLL
- Ultra-Reliable DVI® receiver (165 MHz)— DVI 1.0-compliant
- ITU656 video input port with VCR trick mode support
- Advanced Active Color Management (ACM-3D) achieving six-axis color controls
- Adaptive Contrast and Color (ACC)
- Dual channel LVDS/RSDS transmitter
- Intel x86 compatible microcontroller with external SPI ROM interface
- Versatile OSD engine meets PC OEM specs
- All system clocks synthesized from a single external crystal

- Digital color controls and sRGB compliant
- 10-bit panel gamma correction and high quality dithering for 8-bit and 6-bit panel interface
- DDC controller for host interface purposes
- Low bandwidth ADC for keypad interface and cable detection
- Four PWM signals for backlight, audio volume control
- Internal test pattern generator for factory test purposes
- Energy Spectrum Management® (ESM®)

### **Application**

- Low cost UXGA/WSXGA+ LCD monitors
- Low end MFM and TV



Note: ITU656 video input port is available only with LVDS and TTL panel interface and is not available for RSDS application.

September 2008 Rev 1 1/7

Description GM5766

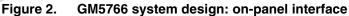
# 1 Description

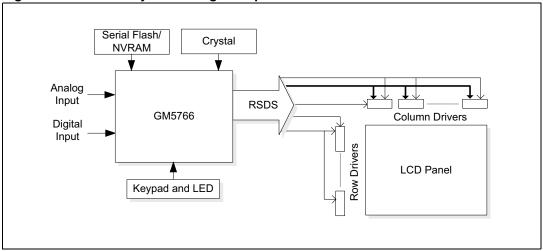
The GM5766 is an all-in-one LCD monitor controller with analog (RGB), DVI and video inputs, supporting resolutions up to UXGA/WSXGA+ in a very low pin count package. The GM5766 leverages advanced image-processing technology. As well, it has an integrated ADC/PLL and an Ultra-Reliable DVI compliant digital receiver to deliver a high-quality solution for mainstream dual-input monitors. The GM5766 also includes an ITU656 video input port with color space converter that makes it an attractive solution for low cost MFM and TV applications. The output section contains a 24-bit TTL output interface and a dual channel LVDS/RSDS transmitter for direct interfacing of commercially available LVDS and RSDS LCD panel modules.

In addition, the GM5766 includes an integrated x86 OCM with SPI compatible interface, advanced color control features, a multicolor proportional font OSD engine, and a number of system I/O components. Along with the high quality and reliability, the GM5766 also provides a very low cost system design by reducing the number of system components and the capability of deploying on a small size two layer PCB.

Serial Flash/ Crystal **NVRAM** Analog Input **CON/LVDS** Receiver Digital LVDS/TTL Column Drivers GM5766 Input Video Row Drivers Input LCD Panel Keypad and LED

Figure 1. GM5766 system design: conventional interface





577

GM5766 Feature attributes

#### 2 Feature attributes

- Intelligent Image Processing™
  - Programmable coefficients for user sharpness control
  - Real Recovery<sup>™</sup> function provides full color recovery image for refresh rates higher than those supported by the panel
- Analog RGB input
  - Supports analog signal frequency up to 205 MHz
  - Composite-sync and Sync-on-Green (SOG) support
  - Input format detection and auto-alignment
  - Instant Auto<sup>™</sup> for automatic phase and clock adjustment
- On-chip microcontroller
  - High-performance x86 MCU with on-chip RAM and ROM
  - Unified memory architecture simplifies chip programming
  - UART link for ISP and factory setting purposes
  - Two DDC2Bi with DMA buffer to internal RAM
  - Lower clock speed for low power mode (50mW)
  - JTAG support for firmware debugging
- Highly integrated system-on-a-chip
  - 5-volt tolerant inputs
  - Two layer PCB support
  - On-chip reset circuit to eliminate external reset IC
  - Integrated Schmitt trigger for HSYNC and VSYNC
  - General-purpose Input-Outputs and low bandwidth ADC inputs for IO system interface
- Ultra-reliable DVI input
  - Operating speed 165 MHz (up to UXGA 60 Hz)
  - Direct connect to all DVI-compliant digital transmitters
  - High-bandwidth Digital Content Protection (HDCP)
- On-chip OSD controller
  - On-chip RAM for high-quality programmable menus
  - 1, 2 and 4-bit per pixel character cells with proportional fonts
  - Horizontal and vertical stretch of OSD menus
  - Blinking, transparency and blending
  - Supports two independent OSD menus
- LVDS/RSDS transmitters
  - Double pixel up to UXGA/WSXGA+ 75 Hz output
  - Support for 8/6-bit LVDS panels and 6-bit RSDS panels (with high-quality dithering)
  - Pin swap, odd / even swap and red / blue group swap of RGB outputs for flexibility in board layout

**577** 

Feature attributes GM5766

Energy Spectrum Management and programmable signal amplitude for EMI reduction purpose

- Advanced color controls
  - TV style color controls including hue and saturation
  - Advanced Active Color Management (ACM-3D) provides six-axis color controls, flesh-tone adjustment, gray guarding and image enhancement
  - Multiple-bin ACC extends the dynamic range of the display

Obsolete Product(s). Obsolete Product(s)

4/7

GM5766 Ordering information

# 3 Ordering information

Table 1. Order codes

Part number	Description
GM5766-LF-AA	128-pin PQFP
GM5766-LF-AA3	128-pin PQFP
GM5766-LF-AB	128-pin PQFP
GM5766-LF-AC	128-pin PQFP
GM5766H-LF-AB	128-pin PQFP
GM5766H-LF-AC	128-pin PQFP

In order to meet environmental requirements, ST offers these devices in ECOPACK® packages. These packages have a lead-free second level interconnect. The category of second level interconnect is marked on the package and on the inner box label, in compliance with JEDEC Standard JESD97. The maximum ratings related to soldering conditions are also marked on the inner box label. ECOPACK is an ST trademark. ECOPACK specifications are available at <a href="https://www.st.com">www.st.com</a>.



Revision history GM5766

# 4 Revision history

Table 2. Document revision history

Date	Revision	Changes
24-Sep-2008	1	Initial release.



6/7

#### Please Read Carefully:

Information in this document is provided solely in connection with ST products. STMicroelectronics NV and its subsidiaries ("ST") reserve the right to make changes, corrections, modifications or improvements, to this document, and the products and services described herein at any time, without notice.

All ST products are sold pursuant to ST's terms and conditions of sale.

Purchasers are solely responsible for the choice, selection and use of the ST products and services described herein, and ST assumes no liability whatsoever relating to the choice, selection or use of the ST products and services described herein.

No license, express or implied, by estoppel or otherwise, to any intellectual property rights is granted under this document. If any part of this document refers to any third party products or services it shall not be deemed a license grant by ST for the use of such third party products or services, or any intellectual property contained therein or considered as a warranty covering the use in any manner whatsoever of such third party products or services or any intellectual property contained therein.

UNLESS OTHERWISE SET FORTH IN ST'S TERMS AND CONDITIONS OF SALE ST DISCLAIMS ANY EXPRESS OR IMPLIED WARRANTY WITH RESPECT TO THE USE AND/OR SALE OF ST PRODUCTS INCLUDING WITHOUT LIMITATION IMPLIED WARRANTIES OF MERCHANTABILITY, FITNESS FOR A PARTICULAR PURPOSE (AND THEIR EQUIVALENTS UNDER THE LAWS OF ANY JURISDICTION), OR INFRINGEMENT OF ANY PATENT, COPYRIGHT OR OTHER INTELLECTUAL PROPERTY RIGHT.

UNLESS EXPRESSLY APPROVED IN WRITING BY AN AUTHORIZED ST REPRESENTATIVE, ST PRODUCTS ARE NOT RECOMMENDED, AUTHORIZED OR WARRANTED FOR USE IN MILITARY, AIR CRAFT, SPACE, LIFE SAVING, OR LIFE SUSTAINING APPLICATIONS, NOR IN PRODUCTS OR SYSTEMS WHERE FAILURE OR MALFUNCTION MAY RESULT IN PERSONAL INJURY, DEATH, OR SEVERE PROPERTY OR ENVIRONMENTAL DAMAGE. ST PRODUCTS WHICH ARE NOT SPECIFIED AS "AUTOMOTIVE GRADE" MAY ONLY BE USED IN AUTOMOTIVE APPLICATIONS AT USER'S OWN RISK.

Resale of ST products with provisions different from the statements and/or technical features set forth in this document shall immediately void any warranty granted by ST for the ST product or service described herein and shall not create or extend in any manner whatsoever, any liability of ST.

ST and the ST logo are trademarks or registered trademarks of ST in various countries.

Information in this document supersedes and replaces all information previously supplied.

The ST logo is a registered trademark of STMicroelectronics. All other names are the property of their respective owners.

© 2008 STMicroelectronics - All rights reserved

STMicroelectronics group of companies

Australia - Belgium - Brazil - Canada - China - Czech Republic - Finland - France - Germany - Hong Kong - India - Israel - Italy - Japan - Malaysia - Malta - Morocco - Singapore - Spain - Sweden - Switzerland - United Kingdom - United States of America

www.st.com

577

7/7