



Spec No.: DS30-2000-044Effective Date: 06/20/2000

Revision: A

LITE-ON DCC

RELEASE

BNS-OD-FC001/A4

LITEON LITE-ON ELECTRONICS, INC.

Property of Lite-On Only

FEATURES

- *2.3- inch (57.0- mm) DIGIT HEIGHT.
- *CONTINUOUS UNIFORM SEGMENTS.
- *LOW POWER REQUIREMENT.
- *EXCELLENT CHARACTERS APPEARANCE.
- *HIGH BRIGHTNESS & HIGH CONTRAST.
- *WIDE VIEWING ANGLE.
- * SOLID STATE RELIABILITY.
- *CATEGORIZED FOR LUMINOUS INTENSITY.

DESCRIPTION

The LTS-23805HRB is a 2.3-inch (57.0-mm) digit height single digit seven-segment display. This device utilizes hi-eff. red LED chips, which are made from GaAsP on a transparent GaP substrate, and has a black face and red segments.

DEVICE

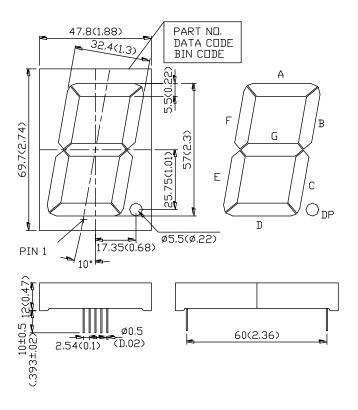
PART NO.	DESCRIPTION				
HI-EFF. RED	COMMON ANODE				
LTS-23805HRB	RT. HAND DECIMAL				

PAGE: PART NO.: LTS-23805HRB 1 of 5

LITE-ON ELECTRONICS, INC.

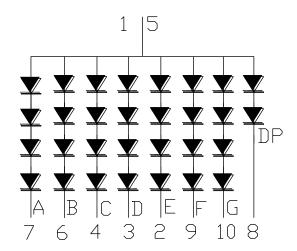
Property of Lite-On Only

PACKAGE DIMENSIONS



NOTES: All dimensions are in millimeters. Tolerance is \pm 0.25 mm (0.01") unless otherwise noted.

INTERNAL CIRCUIT DIAGRAM



PART NO.: LTS-23805HRB PAGE: 2 of 5

LITEON LITE-ON ELECTRONICS, INC.

Property of Lite-On Only

PIN CONNECTION

No.	CONNECTION				
1	COMMON ANODE				
2	CATHODE E				
3	CATHODE D				
4	CATHODE C				
5	COMMON ANODE				
6	CATHODE B				
7	CATHODE A				
8	CATHODE DP				
9	CATHODE F				
10	CATHODE G				

PART NO.: LTS-23805HRB PAGE: 3 of 5



LITEON LITE-ON ELECTRONICS, INC.

Property of Lite-On Only

ABSOLUTE MAXIMUM RATING AT Ta=25°C

PARAMETER	MAXIMUM RATING	UNIT			
Power Dissipation Per Segment	170(120)	mW			
Peak Forward Current Per Segment (1/10 Duty Cycle, 0.1ms Pulse Width)	100	mA			
Continuous Forward Current Per Segment	25	mA			
Derating Linear From 25°C Per Segment	0.33	mA/°C			
Reverse Voltage Per Segment	20(10)	V			
Operating Temperature Range	-35°C to +85°C				
Storage Temperature Range	-35°C to +85°C				
Solder Temperature: max 260°C for max 3sec at 1.6mm[1/16inch] below seating plane.					

ELECTRICAL / OPTICAL CHARACTERISTICS AT Ta=25°C

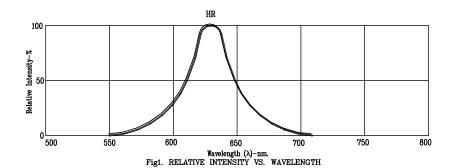
PARAMETER	SYMBOL	MIN.	TYP.	MAX.	UNIT	TEST CONDITION
Average Luminous Intensity	Iv	5000	10000		μcd	I _F =10mA
Peak Emission Wavelength	λр		635		nm	I _F =20mA
Spectral Line Half-Width	Δλ		40		nm	I _F =20mA
Dominant Wavelength	λd		623		nm	I _F =20mA
Forward Voltage Per Segment	VF		8.0 (4.0)	10.4 (5.2)	V	I=20mA
Reverse Current Per Segment	Ir			100	μΑ	V _R =20V(10V)
Luminous Intensity Matching Ratio	Iv-m			2:1		I _F =10mA

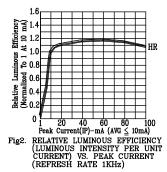
Note: Luminous intensity is measured with a light sensor and filter combination that approximates the CIE (Commision Internationale De L'Eclairage) eye-response curve.

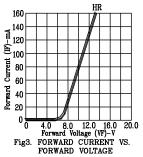
PART NO.: LTS-23805HRB PAGE: 4 of 5 Property of Lite-On Only

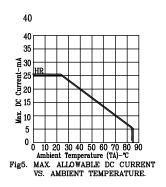
TYPICAL ELECTRICAL / OPTICAL CHARACTERISTIC CURVES

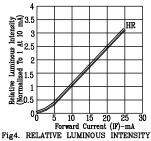
(25°C Ambient Temperature Unless Otherwise Noted)



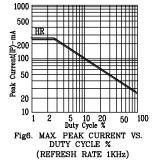








Forward Current (IF)-mA
Fig4. RELATIVE LUMINOUS INTENSITY
VS. FORWARD CURRENT



NOTE: HR=HI.-EFF.RED

PART NO.: LTS-23805HRB PAGE: 5 of 5