# **Bipolar Transistor**

(–)50 V, (–)3 A, Low V<sub>CE</sub>(sat) (PNP)NPN Single TP/TP–FA

#### Features

- Adoption of FBET and MBIT Processes
- Large Current Capacitance and Wide ASO
- Low Collector to Emitter Saturation Voltage
- Fast Switching Speed
- Small and Slim Package Making it Easy to Make 2SB1202/2SD1802–used Sets Smaller
- These Devices are Pb-Free and are RoHS Compliant

#### Applications

• Voltage Regulators, Relay Drivers, Lamp Drivers, Electrical Equipment

#### ABSOLUTE MAXIMUM RATINGS at T<sub>A</sub> = 25°C

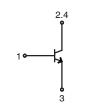
Parameter	Symbol	Conditions	Ratings	Unit
Collector to Base Voltage	V <sub>CBO</sub>		(–)60	V
Collector to Emitter Voltage	V <sub>CEO</sub>		(–)50	V
Emitter to Base Voltage	V <sub>EBO</sub>		(–)6	V
Collector Current	۱ <sub>C</sub>		(–)3	А
Collector Current (Pulse)	I <sub>CP</sub>		(–)6	А
Collector Dissipation	P <sub>C</sub>		1	W
		$T_C = 25^{\circ}C$	15	W
Junction Temperature	TJ		150	°C
Storage Temperature	T <sub>STG</sub>		– 55 to +150	°C

Stresses exceeding those listed in the Maximum Ratings table may damage the device. If any of these limits are exceeded, device functionality should not be assumed, damage may occur and reliability may be affected.



## **ON Semiconductor®**

#### www.onsemi.com



(For PNP, the polarity is reversed.)

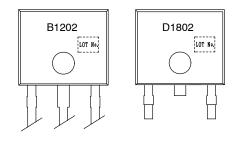




IPAK / TP CASE 369AJ

DPAK / TP-FA CASE 369AH

#### MARKING DIAGRAM



#### **ORDERING INFORMATION**

See detailed ordering and shipping information on page 8 of this data sheet.

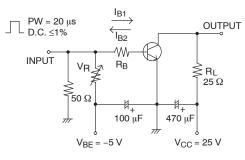
### **ELECTRICAL CHARACTERISTICS** at $T_A = 25^{\circ}C$

			Ratings			
Parameter	Symbol	Conditions	Min	Тур	Max	Unit
Collector Cutoff Current	I <sub>CBO</sub>	$V_{CB}$ = (-)40 V, I <sub>E</sub> = 0 A			(-)1	μΑ
Emitter Cutoff Current	I <sub>EBO</sub>	V <sub>EB</sub> = (-)4V, I <sub>C</sub> = 0 A			(-)1	μΑ
DC Current Gain	h <sub>FE</sub> 1	V <sub>CE</sub> = (-)2 V, I <sub>C</sub> = (-)100 mA	100*		560*	
	h <sub>FE</sub> 2	V <sub>CE</sub> = (-)2 V, I <sub>C</sub> = (-)3 A	35			
Gain-Bandwidth Product	f <sub>T</sub>	V <sub>CE</sub> = (-)10 V, I <sub>C</sub> = (-)50 mA		150		MHz
Output Capacitance	Cob	V <sub>CB</sub> = (-)10 V, f = 1 MHz		(39)25		pF
Collector to Emitter Saturation Voltage	V <sub>CE</sub> (sat)	I <sub>C</sub> = (-)2 A, I <sub>B</sub> = (-)100 mA		(-0.35)0.19	(-0.7)0.5	V
Base to Emitter Saturation Voltage	V <sub>BE</sub> (sat)	V <sub>CE</sub> = (-)2 V, I <sub>C</sub> = (-)100 mA		(-)0.94	(-)1.2	V
Collector to Base Breakdown Voltage	V <sub>(BR)CBO</sub>	I <sub>C</sub> = (-)10 μA, I <sub>E</sub> = 0 A	(-)60			V
Collector to Emitter Breakdown Voltage	V <sub>(BR)CEO</sub>	$I_{C}$ = (-)1 mA, $R_{BE}$ = $\Omega$	(-)50			V
Emitter to Base Breakdown Voltage	V <sub>(BR)EBO</sub>	I <sub>E</sub> = (-)10 μA, I <sub>C</sub> = 0 A	(-)6	1		V
Turn–On Time	ton	See specified Test Circuit		70		ns
Storage Time	tstg	Circuit		(450)650		ns
Fall Time	tf	1 1		35		ns

Product parametric performance is indicated in the Electrical Characteristics for the listed test conditions, unless otherwise noted. Product performance may not be indicated by the Electrical Characteristics if operated under different conditions. \*The 2SB1202/2SD1802 are classified by 100 mA  $h_{FE}$  as follows :

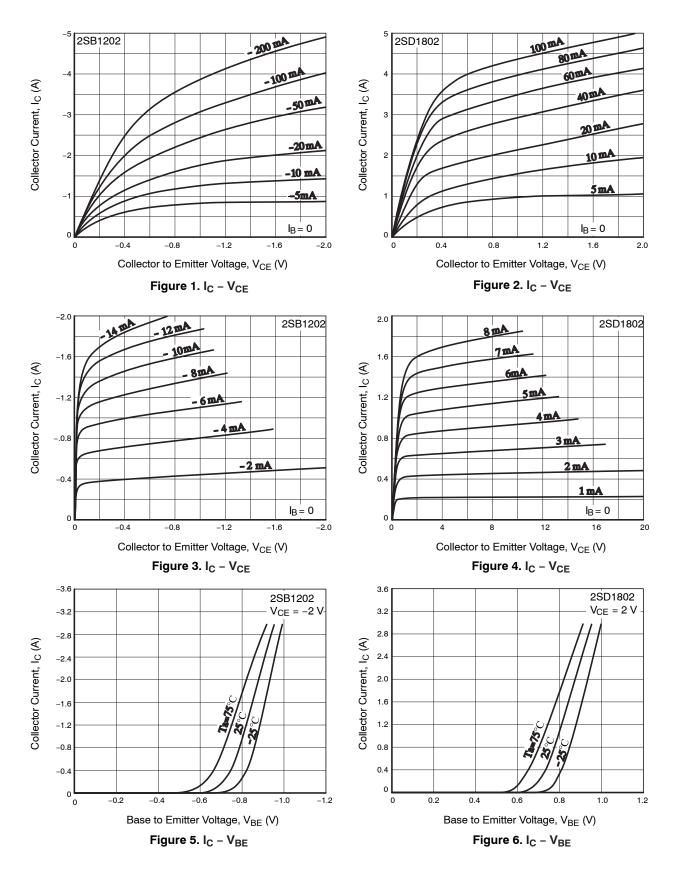
Rank	R	S	Т	U
h <sub>FE</sub>	100 to 200	140 to 280	200 to 400	280 to 560

#### Switching Time Test Circuit

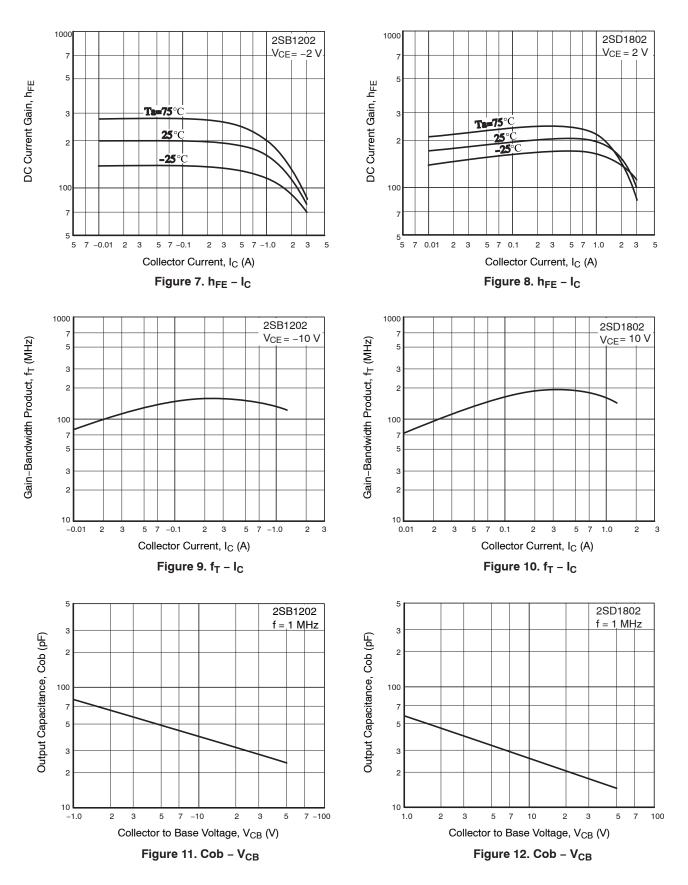


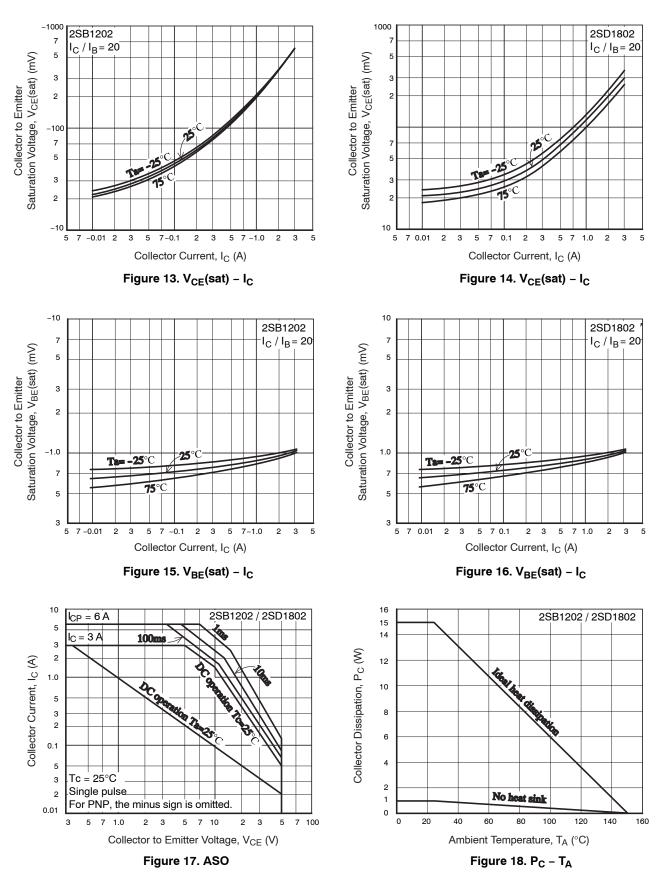
 $I_C$  = 10  $I_{B1}$  = -10  $I_{B2}$  = 1 A For PNP, the polarity is reversed.

#### **TYPICAL CHARACTERISTICS**



#### TYPICAL CHARACTERISTICS (continued)





#### **ORDERING INFORMATION**

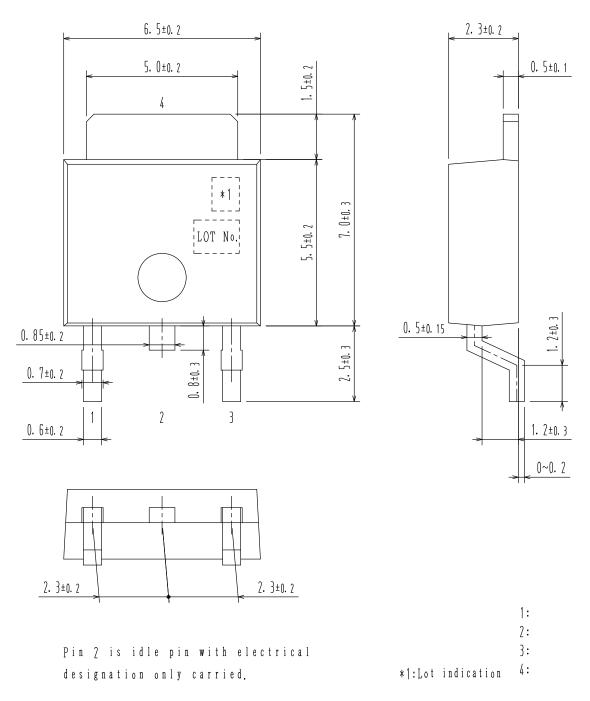
Device	Package	Shipping†	memo
2SB1202S-E	TP	500pcs./bag	Pb-Free
2SB1202T-E	TP	500pcs./bag	
2SD1802S-E	TP	500pcs./bag	
2SD1802T-E	TP	500pcs./bag	
2SB1202S-TL-E	TP-FA	700pcs./reel	
2SB1202T-TL-E	TP-FA	700pcs./reel	
2SD1802S-TL-E	TP-FA	700pcs./reel	
2SD1802T-TL-E	TP-FA	700pcs./reel	

†For information on tape and reel specifications, including part orientation and tape sizes, please refer to our Tape and Reel Packaging Specifications Brochure, BRD8011/D.



DPAK / TP-FA CASE 369AH ISSUE O

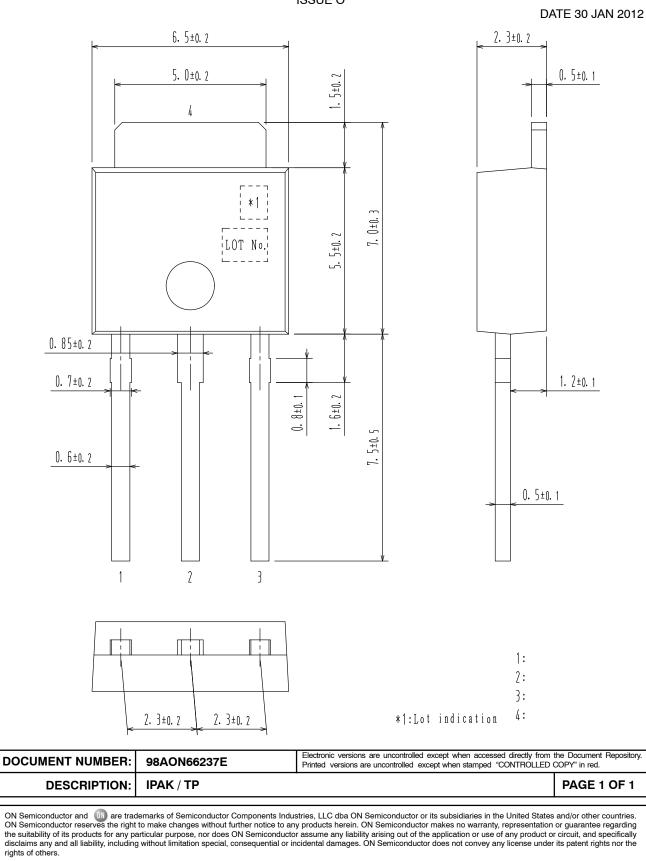
DATE 30 JAN 2012



DOCUMENT NUMBER:	98AON66236E	Electronic versions are uncontrolled except when accessed directly from the Document Repository. Printed versions are uncontrolled except when stamped "CONTROLLED COPY" in red.			
DESCRIPTION:	DPAK / TP-FA		PAGE 1 OF 1		
ON Semiconductor and are trademarks of Semiconductor Components Industries, LLC dba ON Semiconductor or its subsidiaries in the United States and/or other countries. ON Semiconductor reserves the right to make changes without further notice to any products herein. ON Semiconductor makes no warranty, representation or guarantee regarding the suitability of its products for any particular purpose, nor does ON Semiconductor assume any liability arising out of the application or use of any product or circuit, and specifically disclaims any and all liability, including without limitation special, consequential or incidental damages. ON Semiconductor does not convey any license under its patent rights nor the rights of others.					



IPAK / TP CASE 369AJ ISSUE O



onsemi, ONSEMI, and other names, marks, and brands are registered and/or common law trademarks of Semiconductor Components Industries, LLC dba "onsemi" or its affiliates and/or subsidiaries in the United States and/or other countries. onsemi owns the rights to a number of patents, trademarks, copyrights, trade secrets, and other intellectual property. A listing of onsemi's product/patent coverage may be accessed at www.onsemi.com/site/pdf/Patent-Marking.pdf. onsemi reserves the right to make changes at any time to any products or information herein, without notice. The information herein is provided "as-is" and onsemi makes no warranty, representation or guarantee regarding the accuracy of the information, product features, availability, functionality, or suitability of its products for any particular purpose, nor does **onsemi** assume any liability arising out of the application or use of any product or circuit, and specifically disclaims any and all liability, including without limitation special, consequential or incidental damages. Buyer is responsible for its products and applications using **onsemi** products, including compliance with all laws, regulations and safety requirements or standards, regardless of any support or applications information provided by **onsemi**. "Typical" parameters which may be provided in **onsemi** data sheets and/or specifications can and do vary in different applications and calcular performance may vary over time. All operating parameters, including "Typicals" must be validated for each customer application by customer's technical experts. **onsemi** does not convey any license under any of its intellectual property rights nor the rights of others. **onsemi** products are not designed, intended, or authorized for use as a critical component in life support systems or any FDA Class 3 medical devices or medical devices with a same or similar classification in a foreign jurisdiction or any devices intended for implantation in the human body. Should Buyer purchase or use **onsemi** products for any such unintended or unauthorized application, Buyer shall indemnify and hold **onsemi** and its officers, employees, subsidiaries, affiliates, and distributors harmless against all claims, costs, damages, and expenses, and reasonable attorney fees arising out of, directly or indirectly, any claim of personal injury or death associated with such unintended or unauthorized use, even if such claim alleges that **onsemi** was negligent regarding the design or manufacture of the part. **onsemi** is an Equal Opportunity/Affirmative Action Employer. This literature is subject to all applicable copyright laws and is not for resale in any manner.

#### PUBLICATION ORDERING INFORMATION

#### LITERATURE FULFILLMENT:

#### TECHNICAL SUPPORT

onsemi Website: www.onsemi.com

Email Requests to: orderlit@onsemi.com

North American Technical Support: Voice Mail: 1 800-282-9855 Toll Free USA/Canada Phone: 011 421 33 790 2910

Europe, Middle East and Africa Technical Support: Phone: 00421 33 790 2910 For additional information, please contact your local Sales Representative

# **Mouser Electronics**

Authorized Distributor

Click to View Pricing, Inventory, Delivery & Lifecycle Information:

onsemi:

<u>2SB1202S-TL-E</u> <u>2SB1202T-TL-E</u> <u>2SD1802S-TL-E</u> <u>2SD1802T-TL-E</u> <u>2SB1202S-E</u> <u>2SD1802T-E</u> <u>2SB1202T-E</u> <u>2SB1202T-E</u> <u>2SB1202T-E</u>