multicomp PRO







RoHS Compliant

WCRH2

MCRV2 MCRS2

Specifications

Mechanical

Mechanical Life : 200mΩ max. 20,000 steps

Operating Force : 200gf-cm max.

Environmental

Operating Temperature : -25°C to +80°C Storage Temperature : -40°C to +85°C

Electrical

Electrical Life : 200mΩ max. 20,000 steps

Non-Switching Rating : 100mA, 50V DC Switching Rating : 24V DC, 25mA

Contact Resistance : (a) $100m\Omega$ max. (initial)

(b) $200m\Omega$ (final – after test)

 $\begin{array}{ll} \mbox{Insulation Resistance} & : 100 \mbox{M}\Omega \mbox{ min. at 250V DC} \\ \mbox{Voltage Proof} & : 250 \mbox{V AC for 1min.} \end{array}$

Material

Base & Cover : UL 94V - 0 High-temp Thermoplastic

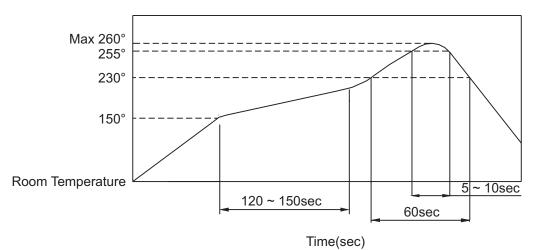
Colour : Black

Actuator : UL 94V - 0 High-temp Thermoplastic

Colour : White

Contact : Alloy Copper with Gold Plated over Nickel

Terminal : Brass with Gold Plated



Soldering Process

Hand Soldering : Use a soldering iron of 30 watts, controlled at (350°C)

approximately max 5 seconds.

Wave Soldering : Recommended temperature at 500°F (260°C) max.

5 seconds. (For through hole type).

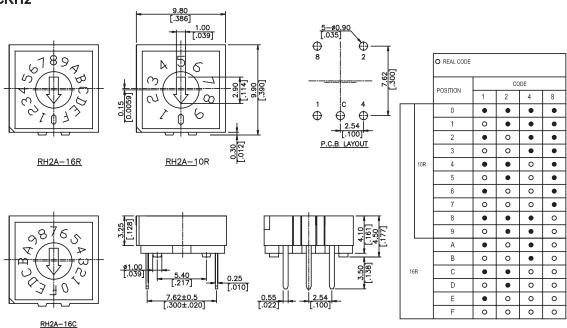
Reflow Soldering : When applying reflow soldering,the peak temperature

of the reflow oven should be set to 260°C max.



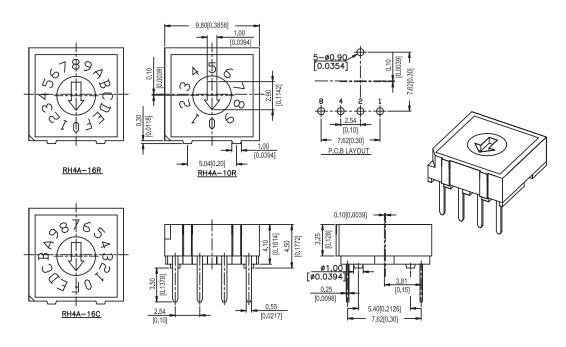
multicomp PRO





General Tolerance: ±0.2mm

MCRH4

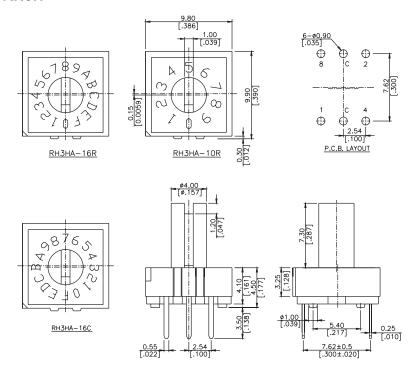


General Tolerance: ±0.2mm



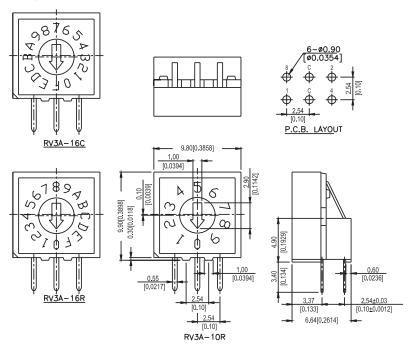
multicomp PRO

MCRH3H



General Tolerance: ±0.2mm

MCRV3

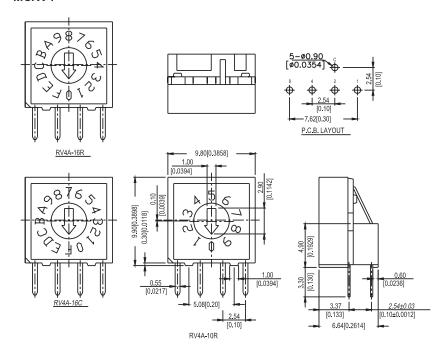


General Tolerance: ±0.2mm



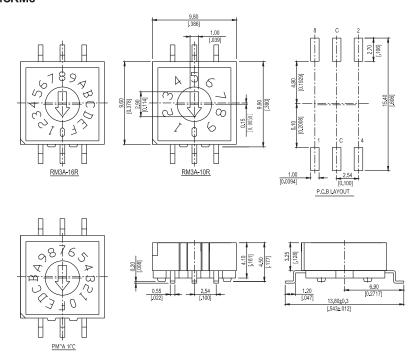
multicomp PRO

MCRV4



General Tolerance: ±0.2mm

MCRM3

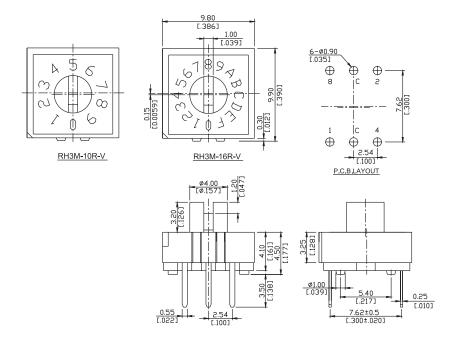


General Tolerance: ±0.2mm



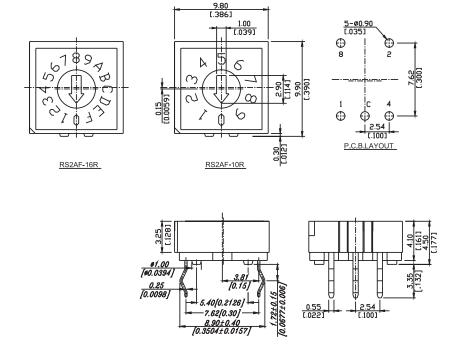
multicomp PRO

MCRH3M



General Tolerance: ±0.2mm

MCRS2

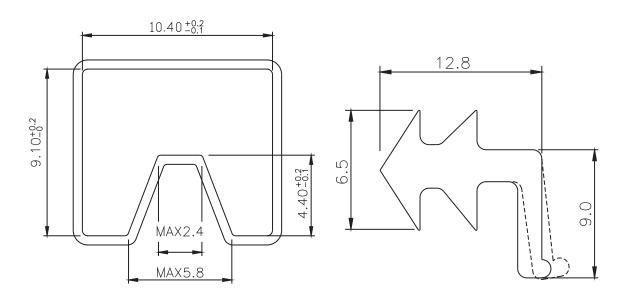


General Tolerance: ±0.2mm



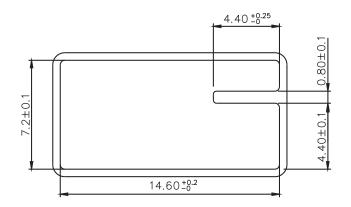


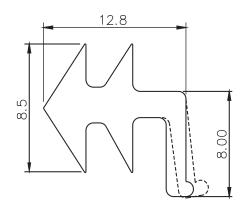
MCRH TUBE



General Tolerance: ±0.2mm

MCRV TUBE

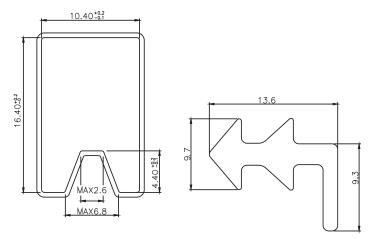




General Tolerance: ±0.2mm

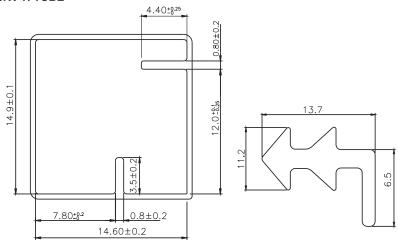
multicomp PRO

MCRH-H TUBE



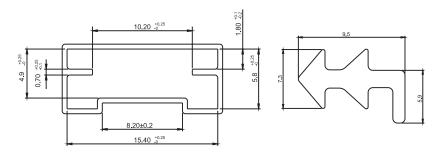
General Tolerance: ±0.2mm

MCRV-H TUBE



General Tolerance : ±0.2mm

MCRM

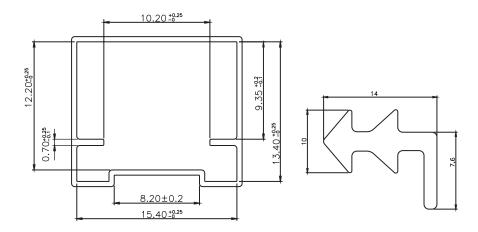


General Tolerance: ±0.2mm



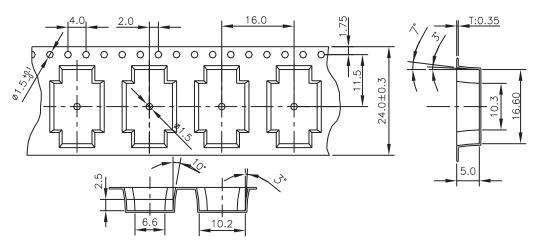


MCRM-H



General Tolerance: ±0.2mm

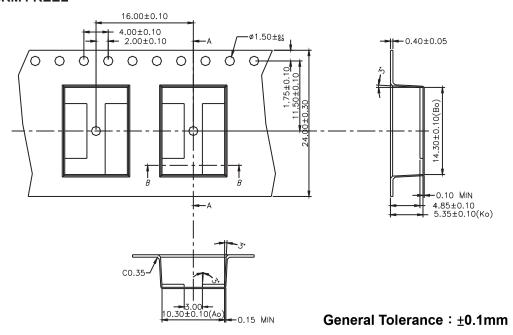
MCRM3 REEL



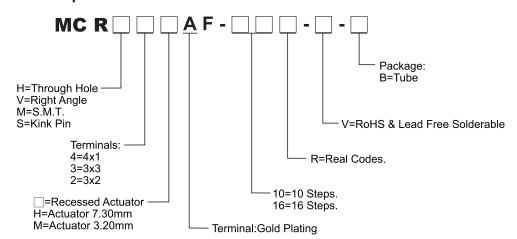
General Tolerance: ±0.1mm



MCRM4 REEL



Part Explanation:



Part Number Table

Description	Part Number
Switch, Rotary, THT, 10×10, 10 POS, 3×2	MCRH2HAF-10R-V-B
Switch, Rotary, THT, 10×10, 16 POS, 3×2	MCRH2HAF-16R-V-B
Switch, Rotary, THT, 10×10, 10 POS, 3×3	MCRH3HAF-10R-V-B
Switch, Rotary, THT, 10×10, 16 POS, 3×3	MCRH3HAF-16R-V-B





Description	Part Number
Switch, Rotary, THT, 10×10, 10 POS, 4×1	MCRH4HAF-10R-V-B
Switch, Rotary, THT, 10×10, 16 POS, 4×1	MCRH4HAF-16R-V-B
Switch, Rotary, THT, 10×10, 10 POS, 3×2	MCRH2MAF-10R-V-B
Switch, Rotary, THT, 10×10, 16 POS, 3×2	MCRH2MAF-16R-V-B
Switch, Rotary, THT, 10×10, 10 POS, 3×3	MCRH3MAF-10R-V-B
Switch, Rotary, THT, 10×10, 16 POS, 3×3	MCRH3MAF-16R-V-B
Switch, Rotary, SMD, 10×10, 10 POS, 3×2	MCRM2HAF-10R-V-B
Switch, Rotary, SMD, 10×10, 16 POS, 3×2	MCRM2HAF-16R-V-B
Switch, Rotary, SMD, 10×10, 10 POS, 3×3	MCRM3HAF-10R-V-B
Switch, Rotary, SMD, 10×10, 16 POS, 3×3	MCRM3HAF-16R-V-B
Switch, Rotary, SMD, 10×10, 10 POS, 4×1	MCRM4HAF-10R-V-B
Switch, Rotary, SMD, 10×10, 16 POS, 4×1	MCRM4HAF-16R-V-B
Switch, Rotary, SMD, 10×10, 10 POS, 3×2	MCRM2MAF-10R-V-B
Switch, Rotary, SMD, 10×10, 16 POS, 3×2	MCRM2MAF-16R-V-B
Switch, Rotary, SMD, 10×10, 10 POS, 3×3	MCRM3MAF-10R-V-B
Switch, Rotary, SMD, 10×10, 16 POS, 3×3	MCRM3MAF-16R-V-B
Switch, Rotary, R/A, 10×10, 10 POS, 3×2	MCRV2AF-10R-V-B
Switch, Rotary, R/A, 10×10, 16 POS, 3×2	MCRV2AF-16R-V-B
Switch, Rotary, R/A, 10×10, 10 POS, 3×3	MCRV3AF-10R-V-B
Switch, Rotary, R/A, 10×10, 16 POS, 3×3	MCRV3AF-16R-V-B
Switch, Rotary, R/A, 10×10, 10 POS, 4×1	MCRV4AF-10R-V-B
Switch, Rotary, R/A, 10×10, 16 POS, 4×1	MCRV4AF-16R-V-B
Switch, Rotary, KINK, 10×10, 10 POS, 3×2	MCRS2AF-10R-V-B
Switch, Rotary, KINK, 10×10, 16 POS, 3×2	MCRS2AF-16R-V-B
Switch, Rotary, KINK, 10×10, 10 POS, 3×3	MCRS3AF-10R-V-B
Switch, Rotary, KINK, 10×10, 16 POS, 3×3	MCRS3AF-16R-V-B
Switch, Rotary, KINK, 10×10, 10 POS, 4×1	MCRS4AF-10R-V-B
Switch, Rotary, KINK, 10×10, 16 POS, 4×1	MCRS4AF-16R-V-B

Important Notice: This data sheet and its contents (the "Information") belong to the members of the AVNET group of companies (the "Group") or are licensed to it. No licence is granted for the use of it other than for information purposes in connection with the products to which it relates. No licence of any intellectual property rights is granted. The Information is subject to change without notice and replaces all data sheets previously supplied. The Information supplied is believed to be accurate but the Group assumes no responsibility for its accuracy or completeness, any error in or omission from it or for any use made of it. Users of this data sheet should check for themselves the Information and the suitability of the products for their purpose and not make any assumptions based on information included or omitted. Liability for loss or damage resulting from any reliance on the Information or use of it (including liability resulting from negligence or where the Group was aware of the possibility of such loss or damage arising) is excluded. This will not operate to limit or restrict the Group's liability for death or personal injury resulting from its negligence. Multicomp Pro is the registered trademark of Premier Farnell Limited 2019.

